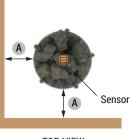


NS

Νι



Minimum C	ofotu D	interness
Minimum Sa	arety D	Istances
Heater Model	А	В
TH2-30NS	100	1900
TH3-35NS	100	1900
TH3-45NS	100	1900
TH3-60NS	150	1900
TH4-60NS	150	1900
TH5-80NS	150	1900
TH5-90NS	200	1900
TH6-80NS	100	1900
TH6-90NS	100	1900
TH6-105NS	150	1900
TH6-120NS	200	2100
TH9-105NS	150	2100
TH9-120NS	150	2100
TH9-150NS	200	2100
TH9-180NS	200	2100
TH12-150NS	200	2300
TH12-180NS	200	2300
TH12-210NS	200	2300
TH12-240NS	200	2300



NB

Ni2

## **TOWER ROUND HEATER**- Installation Diagram for Innova Separate Control (Ni)

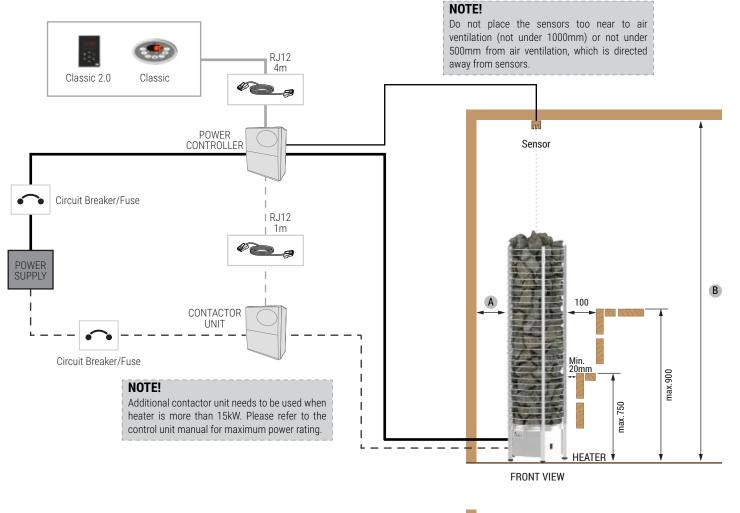
NS

Ni

Ni2

NB



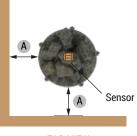


Minimum Safety Distances				
Heater Model	А	В		
TH6-80Ni	100	1900		
TH6-90Ni	100	1900		
TH6-105Ni	150	1900		
TH6-120Ni	200	2100		
TH9-105Ni	150	2100		
TH9-120Ni	150	2100		
TH9-150Ni	200	2100		
TH9-180Ni	200	2100		
TH12-150Ni	200	2300		
TH12-180Ni	200	2300		
TH12-210Ni	200	2300		

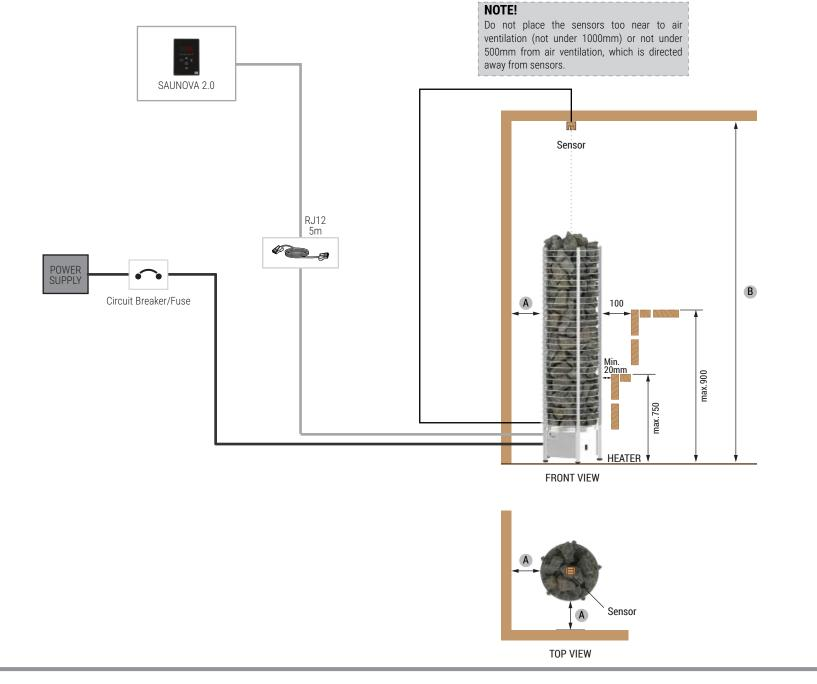
200

2300

TH12-240Ni







## Minimum Safety Distances

Heater Model	А	В
TH2-30Ni2	100	1900
TH3-35Ni2	100	1900
TH3-45Ni2	100	1900
TH3-60Ni2	150	1900
TH4-60Ni2	150	1900
TH5-80Ni2	150	1900
TH5-90Ni2	200	1900
TH6-80Ni2	100	1900
TH6-90Ni2	100	1900

## **TOWER ROUND HEATER**- Installation Diagram for Saunova 2.0 Control (Ni2)

NS

Ni

Ni2

NB



NS

Ni

Ni2 NB



